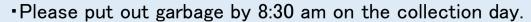
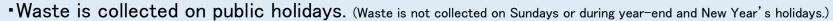
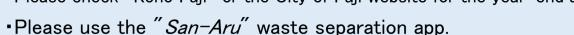
How to dispose of garbage in Fuji City















"San-Aru"

Android



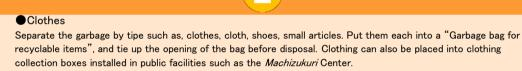




Recyclable Items • Landfills: Friday (Recyclable items collection site)

Clothes • Futon: 2nd week

Cans • Metals:1st week



Please wash and dry before disposing.

●Futon Tie Futon blankets with a string before disposal. Futons and blankets must not be placed in collection boxes such as those at the Machizukuri Center.





資源物専用

A D P

040M

#1488 #1014

Cans Rinse inside of the cans and put them in the "Designated Garbage Bag for Recyclable " items" before disposal.

Do not crush the cans. They could disturb the recycling process.









Dispose of metals without putting them in a bag. Remove kerosene and batteries.





Cans over 4 liters Items whose 80% or more are made from metals (Microwave ovens, etc.)

Bottles and jars • Pet bottles: 3rd week

●Bottles and jars

Please place into the collection container at the collection site on the morning of the day of collection each month.

[Before putting out waste] Remove the caps. ②Rinse inside



The items below cannot be collected on the Bottle collection days!

Opaque-white colored bottles, glass products, glass plates, fluorescent light bulbs, china ware, broken bottles, cups

Pet bottles Please place into the collection net at the collection site on the morning of the day of collection each month.

Please make sure to put only pet bottles in the net. Do not include plastic bags The labels and caps should be disposed of as "plastic containers and wrapping materials

[Before putting out waste] 1 Remove caps and labels.

(2) Rinse and dry. (3) Step on them to crush.



Landfill, etc.: 4th week

Landfills

Items like broken bottles, knives, light bulbs should be wrapped in paper, put in clear bags and write the item's names on them when disposing.



● Home electric appliances Items, 80% or more of which are made from metals, are to be disposed as metal and cans.





• Fluorescent light bulbs ●Large garbage Bulbs which are not broken should be wrapped with paper or put them in their original boxes when disposing.

Batteries Put the batteries into the red can placed at the collection site.



Spray cans Empty the contents, and place inside a colorless transparent bag without piercing any holes.

Disposable lighters Empty the contents, and place inside a colorless transparent bag



Bringing garbage to the Shin-Kankyo Clean Center

The Shin-Kankyo Clean Center accepts household waste collected in the City of Fuji (excluding used paper) free of charge.

Address: 676 Obuchi, Fuji City

Business hours:

Mondays to Fridays (Public holiday: Booking required) 8:30~12:00, 13:00~16:00 Saturdays (Booking required) 8:30~11:00

- 1, Contact the Shin-Kankyo Clean Center and tell what to bring in.
- 2, Sort waste in the same way as when dropping off at a collection site.
- 3. Receive an IC card at the entrance calibration station and weigh in.
- 4. Drop off burnable garbage and recyclables at the designated place in the resource collection building.

TVs, Refrigerators, Freezers, Washing machines, Clothes driers, Air conditioners and Motorcycles are not collected by the City.

1TVs, refrigerators, freezers, washing machines, clothes dryers, air conditioners

→https://www.rkc.aeha.or.jp/ 2 Motorcycles, Motor bicycles.

→https://www.jarc.or.jp/motorcycle/





Recycling of personal computers

PCs are not collected at local garbage collection site.

If you bring your PC to the Shin-Kankyo Clean Center, it will be accepted free of charge. You can also ask the PC manufacture to dispose PCs.